
Improving key reading skills




www.literacyshed.com (C) 2017

Vipers is a range of reading prompts based on the 2016 reading content domains found in the National Curriculum Test Framework documents which can be found online


here: https://www.gov.uk/government/publications/keystage-2-english-reading-test-framework

Vipers heading	Content Domain reference	Content Domain Description
Vocabulary	2a	Give/explain the meaning of words in context
Infer	2d	Make inference from the text/ explain and justify using evidence from the text.
Predict	2e	Predict what might happen from the details stated and implied.
Explain	2f, 2g, 2h,	Identify/explain how information/narrative content is related and contributes to the meaning as a whole. Identify/explain how meaning is enhanced through choice of words and phrases. Make comparisons within the text
Retrieve	2b	Retrieve and record key information/key details from fiction and non-fiction
Summarise	2c	Summarise main ideas from more than one paragraph



Reading Vipers

Vocabulary nfer Predict **E**xplain Retrieve **S**ummarise



Vocabulary

Find and explain the meaning of words in context

- What do the words and suggest about the character, setting and mood?
- Which word tells you that....?
- Which keyword tells you about the character/setting/mood?
- Find one word in the text which means......
- Find and highlight the word that is closest in meaning to......
- Find a word or phrase which shows/suggests that......



Infer

Make and justify inferences using evidence from the text.

- Find and copy a group of words which show that...
- How do these words make the reader feel? How does this paragraph suggest this?
- How do the descriptions of show that they are
- How can you tell that.....
- What impression of do you get from these paragraphs?
- What voice might these characters use?
- What was thinking when.....
- Who is telling the stoy?



Predict

Predict what might happen from the details given and implied.


- From the cover what do you think this text is going to be about?
- What is happening now? What happened before this?
 What will happen after?
- What does this paragraph suggest will happen next?
 What makes you think this?
- Do you think the choice of setting will influence how the plot develops?
- Do you think... will happen? Yes, no or maybe? Explain your answer using evidence from the text.



Explain

- Explain how content is related and contributes to the meaning as a whole.
- > Explain how meaning is enhanced through choice of language.
- Explain the themes and patterns that develop across the text.
- > Explain how information contributes to the overall experience.

- Why is the text arranged in this way?
- What structures has the author used?
- What is the purpose of this text feature?
- Is the use of effective?
- The mood of the character changes throughout the text. Find and copy the phrases which show this.
- What is the author's point of view?
- What affect does have on the audience?
- How does the author engage the reader here?
- Which words and phrases did effectively?
- Which section was the most interesting/exciting part?
- How are these sections linked?



Retrieve

Retrieve and record information and identify key details from fiction and non-fiction.

- How would you describe this story/text? What genre is it? How do you know?
- How did...?
- How often...?
- Who had...? Who is...? Who did....?
- What happened to...?
- What does.... do?
- How is?
- What can you learn from from this section?
- Give one example of......
- The story is told from whose perspective?



Summarise

Summarise the main ideas from more than one paragraph

- Can you number these events 1-5 in the order that they happened?
- What happened after?
- What was the first thing that happened in the story?
- Can you summarise in a sentence the opening/middle/end of the story?
- In what order do these chapter headings come in the story?

